EXTREME MARQUEES

3M x 4.5M Folding Marquee

© extreme marquees 2009

Please Note:
All artwork is printed in CMYK colourspace
Please Convert all PMS or RGB artwork to an equivalent CMYK breakup

Please be aware that slight colour variation may occur in the printing process from a monitor output. Place artwork in the designated layer of this document

This template is designed at a 10% scale of the final product. Rasterised artwork supplied at 300dpi to suit this template size is the minimum requirement for a high quality final print

Fabric colours - PVC and Polyester

	White	Black	Red	Pink	Green
PVC	CMYK - 0, 0, 0, 0 Pantone - White	CMYK - 63, 52, 51, 100 Pantone - Process Black	CMYK - 36, 100, 73, 10 Pantone - PMS 7419	CMYK - 10, 90, 10, 9 Pantone - PMS 675	CMYK - 74, 35, 74, 67 Pantone - PMS 553
Polyester	CMYK - 0, 0, 0, 0 Pantone - White	CMYK - 63, 52, 51, 100 Pantone - Process Black	CMYK - 25, 100, 78, 0 Pantone - PMS 193		CMYK - 80, 32, 90, 30 Pantone - PMS 7483

	Dark Blue	Light Blue	Yellow	Maroon	Orange
PVC	CMYK - 84, 68, 0, 5 Pantone - PMS 7455	CMYK - 83, 0, 12, 23 Pantone - PMS 632	CMYK - 0, 25, 100, 0 Pantone - PMS 123	CMYK - 63, 100, 78, 10 Pantone - PMS 209	CMYK - 0, 64, 96, 0 Pantone - PMS 158
Polyester	CMYK - 100, 70, 0, 0 Pantone - PMS 660		CMYK - 0, 25, 100, 0 Pantone - PMS 123	CMYK - 48, 100, 78, 22 Pantone - PMS 188	CMYK - 0, 71, 86, 0 Pantone - PMS 164

ROOF & VALANCE PANELS

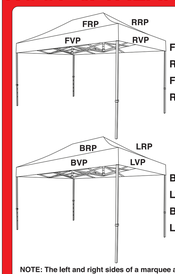

FRONT VIEW

FVP - Front Valance Panel
RVP - Right Valance Panel
FRP - Front Roof Panel
RRP - Right Roof Panel

BACK VIEW

BVP - Front Valance Panel
LVP - Right Valance Panel
BRP - Front Roof Panel
LRP - Right Roof Panel

NOTE: The left and right sides of a marquee are taken from the front perspective

LEFT ROOF PANEL

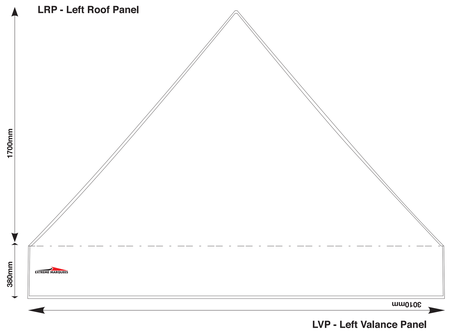

FRONT ROOF PANEL

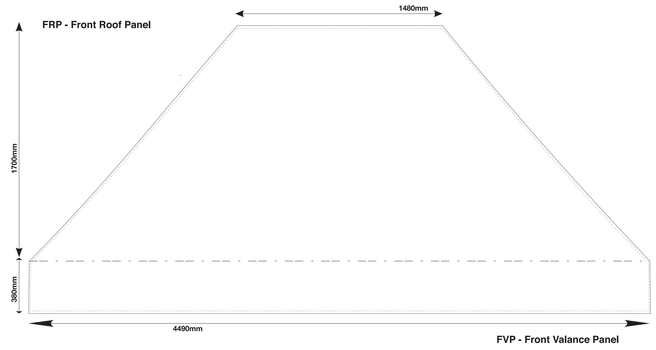

RIGHT ROOF PANEL

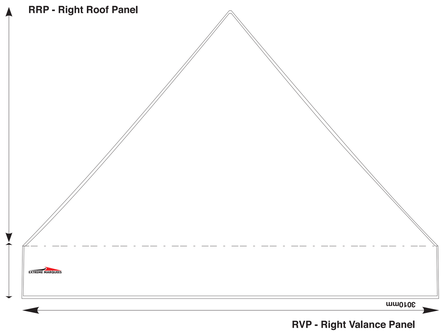

BACK ROOF PANEL

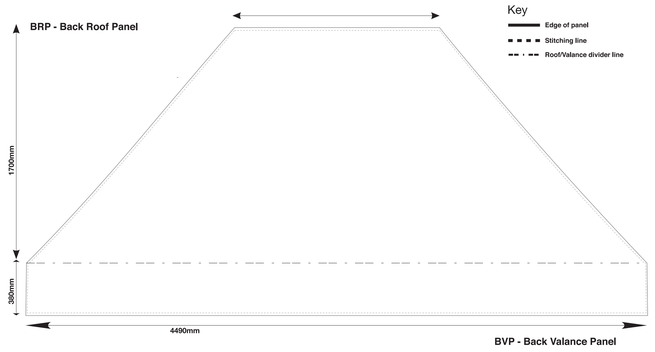

LEFT VALANCE PANEL | FRONT VALANCE PANEL | RIGHT VALANCE PANEL | BACK VALANCE PANEL

INSIDE FULL WALLS

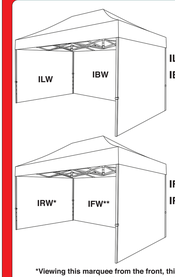

FRONT VIEW

ILW - Inside Left Wall
IBW - Inside Back Wall

BACK VIEW

IFW - Inside Front Wall
IRW - Inside Back Wall

*Viewing this marquee from the front, this wall is on the right hand side
**Viewing this marquee from the front, this wall is at the front

Key
Edge of panel
Stitching line

LEFT WALL INSIDE PANEL

2210mm
3020mm
ILW - Inside Left Wall

FRONT WALL INSIDE PANEL

2210mm
4500mm
IFW - Inside Front Wall

RIGHT WALL INSIDE PANEL

2210mm
3020mm
IRW - Inside Right Wall

BACK WALL INSIDE PANEL

2210mm
4500mm
IBW - Inside Back Wall

NOTE: THESE ARE THE INSIDE & OUTSIDE PANELS OF THE LEFT SIDE WALL SEEN FROM THE FRONT OF THE MARQUEE

NOTE: THESE ARE THE INSIDE & OUTSIDE PANELS OF THE FRONT SIDE WALL SEEN FROM THE FRONT OF THE MARQUEE

NOTE: THESE ARE THE INSIDE & OUTSIDE PANELS OF THE RIGHT SIDE WALL SEEN FROM THE FRONT OF THE MARQUEE

NOTE: THESE ARE THE INSIDE & OUTSIDE PANELS OF THE BACK SIDE WALL SEEN FROM THE FRONT OF THE MARQUEE

OUTSIDE FULL WALLS

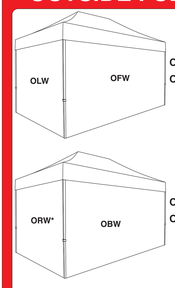

FRONT VIEW

OLW - Outside Left Wall
OFW - Outside Front Wall

BACK VIEW

OBW - Outside Back Wall
ORW - Outside Right Wall

*Viewing this marquee from the front, this wall is on the right hand side

Key
Edge of panel
Stitching line

LEFT WALL OUTSIDE PANEL

2210mm
3020mm
OLW - Outside Left Wall

FRONT WALL OUTSIDE PANEL

2210mm
4500mm
OFW - Outside Front Wall

RIGHT WALL OUTSIDE PANEL

2210mm
3020mm
ORW - Outside Right Wall

BACK WALL OUTSIDE PANEL

2210mm
4500mm
OBW - Outside Back Wall

INSIDE HALF WALLS

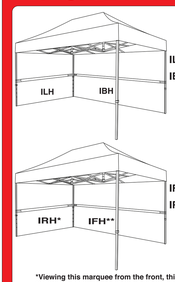

FRONT VIEW

ILH - Outside Left Half
IBH - Outside Back Half

BACK VIEW

IFH - Outside Front Half
IRH - Outside Right Half

*Viewing this marquee from the front, this wall is on the right hand side
**Viewing this marquee from the front, this wall is at the front

LEFT HALF-WALL INSIDE PANEL

1150mm
3020mm
ILH - Inside Left Half

FRONT HALF-WALL INSIDE PANEL

1150mm
4500mm
IFH - Intside Front Half

RIGHT HALF-WALL INSIDE PANEL

1150mm
3020mm
IRH - Inside Right Half

BACK HALF-WALL INSIDE PANEL

1150mm
4500mm
IBH - Intside Back Half

Key
Edge of panel
Stitching line
Top of the half wall

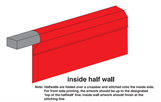

Inside half wall
Note: Halfwalls are folded over a crossbar and pitched onto the inside pole. For front side panels, the artwork should line up at the designated "top of the halfwall". The inside wall artwork should finish at the stitching line

OUTSIDE HALF WALLS

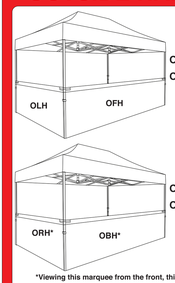

FRONT VIEW

OLH - Outside Left Half
OFH - Outside Back Half

BACK VIEW

OBH - Outside Back Half
ORH - Outside Right Half

*Viewing this marquee from the front, this wall is on the right hand side

LEFT HALF-WALL OUTSIDE PANEL

1150mm
3020mm
OLH - Outside Left Half

FRONT HALF-WALL OUTSIDE PANEL

1150mm
4500mm
OFH - Outside Front Half

RIGHT HALF-WALL OUTSIDE PANEL

1150mm
3020mm
ORH - Outside Right Half

BACK HALF-WALL OUTSIDE PANEL

1150mm
4500mm
OBH - Outside Back Half

Key
Edge of panel
Stitching line
Top of the half wall

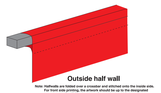

Outside half wall
Note: Halfwalls are folded over a crossbar and pitched onto the inside pole. For front side panels, the artwork should line up at the designated "top of the halfwall". The inside wall artwork should finish at the stitching line