EXTREME MARQUEES

3M x 4.5M Folding Marquee

© extreme marquees 2009

Please Note:
All artwork is printed in CMYK colourspace
Please Convert all PMS or RGB artwork to an equivalent CMYK breakup

Please be aware that slight colour variation may occur in the printing process from a monitor output.
Place artwork in the designated layer of this document

This template is designed at a 10% scale of the final product.
Rasterised artwork supplied at 300dpi to suit this template size is the minimum requirement for a high quality final print

Fabric colours - PVC and Polyester

	White	Black	Red	Pink	Green
PVC	CMYK - 0, 0, 0, 0 Pantone - White	CMYK - 63, 52, 51, 100 Pantone - Process Black	CMYK - 36, 100, 73, 10 Pantone - PMS 7419	CMYK - 10, 90, 10, 9 Pantone - PMS 675	CMYK - 74, 35, 74, 67 Pantone - PMS 553
Polyester	CMYK - 0, 0, 0, 0 Pantone - White	CMYK - 63, 52, 51, 100 Pantone - Process Black	CMYK - 25, 100, 78, 0 Pantone - PMS 193		CMYK - 80, 32, 90, 30 Pantone - PMS 7483

	Dark Blue	Light Blue	Yellow	Maroon	Orange
PVC	CMYK - 84, 68, 0, 5 Pantone - PMS 7455	CMYK - 83, 0, 12, 23 Pantone - PMS 632	CMYK - 0, 25, 100, 0 Pantone - PMS 123	CMYK - 63, 100, 78, 10 Pantone - PMS 209	CMYK - 0, 64, 96, 0 Pantone - PMS 158
Polyester	CMYK - 100, 70, 0, 0 Pantone - PMS 660		CMYK - 0, 25, 100, 0 Pantone - PMS 123	CMYK - 48, 100, 78, 22 Pantone - PMS 188	CMYK - 0, 71, 86, 0 Pantone - PMS 164

INSIDE HALF WALLS

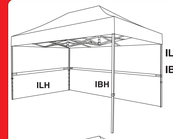

FRONT VIEW

ILH - Outside Left Half
IBH - Outside Back Half

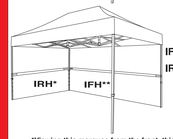

BACK VIEW

IFH - Outside Front Half
IRH - Outside Right Half

*Viewing this marquee from the front, this wall is on the right hand side
**Viewing this marquee from the front, this wall is at the front

LEFT HALF-WALL INSIDE PANEL

ILH - Inside Left Half

FRONT HALF-WALL INSIDE PANEL

IFH - Intside Front Half

RIGHT HALF-WALL INSIDE PANEL

IRH - Inside Right Half

BACK HALF-WALL INSIDE PANEL

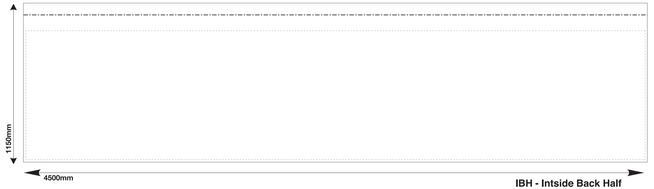

IBH - Intside Back Half

Key
Edge of panel
Stitching line
Top of the half wall

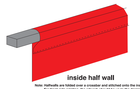

Inside half wall

Note: Halfwalls are folded over a crossbar and pitched onto the inside side. For front side printing, the artwork should be up to the designated 'Top of the half wall' line, inside wall artwork should finish at the stitching line

OUTSIDE HALF WALLS

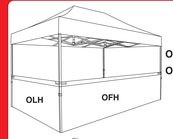

FRONT VIEW

OLH - Outside Left Half
OFH - Outside Back Half

BACK VIEW

OBH - Outside Back Half
ORH - Outside Right Half

*Viewing this marquee from the front, this wall is on the right hand side

LEFT HALF-WALL OUTSIDE PANEL



OLH - Outside Left Half

FRONT HALF-WALL OUTSIDE PANEL

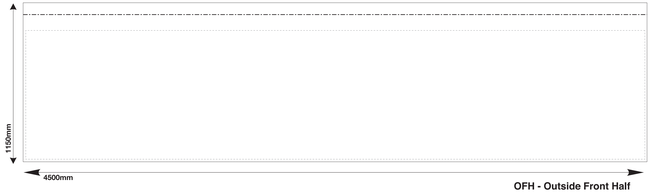

OFH - Outside Front Half

RIGHT HALF-WALL OUTSIDE PANEL



ORH - Outside Right Half

BACK HALF-WALL OUTSIDE PANEL

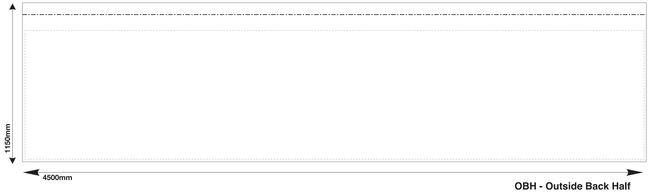

OBH - Outside Back Half

Key
Edge of panel
Stitching line
Top of the half wall

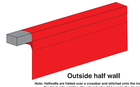

Outside half wall

Note: Halfwalls are folded over a crossbar and pitched onto the inside side. For front side printing, the artwork should be up to the designated 'Top of the halfwall' line, inside wall artwork should finish at the stitching line