EXTREME MARQUEES

3M x 6M Folding Marquee

© extreme marquees 2009

Please Note:
All artwork is printed in CMYK colourspace
Please Convert all PMS or RGB artwork to an equivalent CMYK breakup

Please be aware that slight colour variation may occur in the printing process from a monitor output.
Place artwork in the designated layer of this document

This template is designed at a 10% scale of the final product.
Rasterised artwork supplied at 300dpi to suit this template size is the minimum requirement for a high quality final print

Fabric colours - PVC and Polyester

	White	Black	Red	Pink	Green
PVC	CMYK - 0, 0, 0, 0 Pantone - White	CMYK - 63, 52, 51, 100 Pantone - Process Black	CMYK - 36, 100, 73, 10 Pantone - PMS 7419	CMYK - 10, 90, 10, 9 Pantone - PMS 675	CMYK - 74, 35, 74, 67 Pantone - PMS 553
Polyester	CMYK - 0, 0, 0, 0 Pantone - White	CMYK - 63, 52, 51, 100 Pantone - Process Black	CMYK - 25, 100, 78, 0 Pantone - PMS 193		CMYK - 80, 32, 90, 30 Pantone - PMS 7483

	Dark Blue	Light Blue	Yellow	Maroon	Orange
PVC	CMYK - 84, 68, 0, 5 Pantone - PMS 7455	CMYK - 83, 0, 12, 23 Pantone - PMS 632	CMYK - 0, 25, 100, 0 Pantone - PMS 123	CMYK - 63, 100, 78, 10 Pantone - PMS 209	CMYK - 0, 64, 96, 0 Pantone - PMS 158
Polyester	CMYK - 100, 70, 0, 0 Pantone - PMS 660		CMYK - 0, 25, 100, 0 Pantone - PMS 123	CMYK - 48, 100, 78, 22 Pantone - PMS 188	CMYK - 0, 71, 86, 0 Pantone - PMS 164

INSIDE HALF WALLS

FRONT VIEW

ILH - Outside Left Half
IBH - Outside Back Half

BACK VIEW

IFH - Outside Front Half
IRH - Outside Right Half

*Viewing this marquee from the front, this wall is on the right hand side
**Viewing this marquee from the front, this wall is at the front

LEFT HALF-WALL INSIDE PANEL



ILH - Inside Left Half

FRONT HALF-WALL INSIDE PANEL

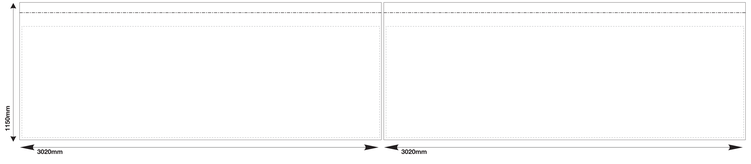

RIGHT HALF-WALL INSIDE PANEL



IRH - Inside Right Half

BACK HALF-WALL INSIDE PANEL

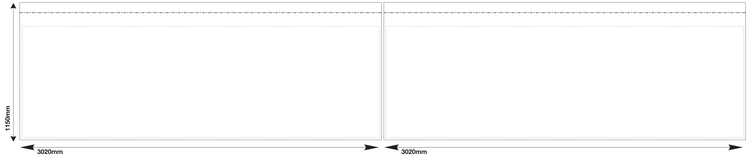

Key
Edge of panel
Stitching line
Top of the half wall



inside half wall

Note: Inflatable and flatbed over is a popular and effective way the inside arts. For front sub-printing, the artwork should be up to the designated "Inside Half Wall" this inside wall artwork should front of the stitching line

OUTSIDE HALF WALLS

FRONT VIEW

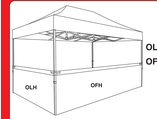

OLH - Outside Left Half
OFH - Outside Back Half

BACK VIEW

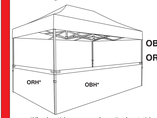

OBH - Outside Back Half
ORH - Outside Right Half

*Viewing this marquee from the front, this wall is on the right hand side

LEFT HALF-WALL OUTSIDE PANEL

OLH - Outside Left Half

FRONT HALF-WALL OUTSIDE PANEL

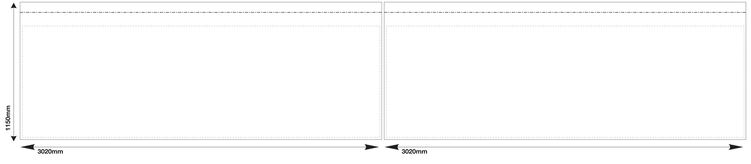

RIGHT HALF-WALL OUTSIDE PANEL

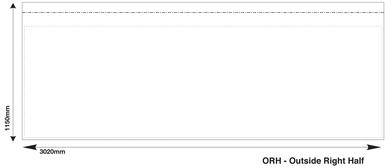

ORH - Outside Right Half

BACK HALF-WALL OUTSIDE PANEL

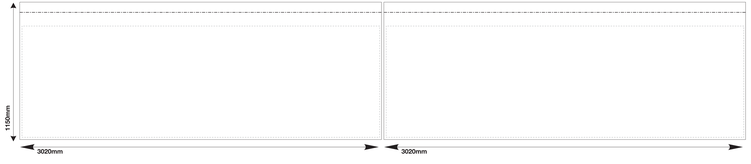

Key
Edge of panel
Stitching line
Top of the half wall



Outside half wall

Note: Inflatable and flatbed over is a popular and effective way the inside arts. For front sub-printing, the artwork should be up to the designated "Outside Half Wall" this inside wall artwork should front of the stitching line