EXTREME MARQUEES

5.5M x 5.5M Hex Folding Marquee

© extreme marquees 2009

Please Note:
All artwork is printed in CMYK colourspace
Please Convert all PMS or RGB artwork to an equivalent CMYK breakup

Please be aware that slight colour variation may occur in the printing process from a monitor output.
Place artwork in the designated layer of this document

This template is designed at a 10% scale of the final product.
Rasterised artwork supplied at 300dpi to suit this template size is the minimum requirement for a high quality final print

Fabric colours - PVC and Polyester

	White	Black	Red	Pink	Green
PVC	CMYK - 0, 0, 0, 0 Pantone - White	CMYK - 63, 52, 51, 100 Pantone - Process Black	CMYK - 36, 100, 73, 10 Pantone - PMS 7419	CMYK - 10, 90, 10, 9 Pantone - PMS 675	CMYK - 74, 35, 74, 67 Pantone - PMS 553
Polyester	CMYK - 0, 0, 0, 0 Pantone - White	CMYK - 63, 52, 51, 100 Pantone - Process Black	CMYK - 25, 100, 78, 0 Pantone - PMS 193		CMYK - 80, 32, 90, 30 Pantone - PMS 7483

	Dark Blue	Light Blue	Yellow	Maroon	Orange
PVC	CMYK - 84, 68, 0, 5 Pantone - PMS 7455	CMYK - 83, 0, 12, 23 Pantone - PMS 632	CMYK - 0, 25, 100, 0 Pantone - PMS 123	CMYK - 63, 100, 78, 10 Pantone - PMS 209	CMYK - 0, 64, 96, 0 Pantone - PMS 158
Polyester	CMYK - 100, 70, 0, 0 Pantone - PMS 660		CMYK - 0, 25, 100, 0 Pantone - PMS 123	CMYK - 48, 100, 78, 22 Pantone - PMS 188	CMYK - 0, 71, 86, 0 Pantone - PMS 164

INSIDE HALF WALLS



FRONT VIEW

ILH - Outside Left Half
IBH - Outside Back Half

BACK VIEW

IFH - Outside Front Half
IRH - Outside Right Half

*Viewing this marquee from the front, this wall is on the right hand side
**Viewing this marquee from the front, this wall is at the front

LEFT HALF-WALL INSIDE PANEL

1150mm
3020mm

FRONT HALF-WALL INSIDE PANEL

1150mm
3020mm
IFH - Inside Front Half

RIGHT HALF-WALL INSIDE PANEL

1150mm
3020mm

BACK HALF-WALL INSIDE PANEL

1150mm
3020mm
IBH - Intside Back Half

1150mm
3020mm

Key
Edge of panel
Stitching line
Top of the half wall



Inside half wall
Note: Hatching and labelled area is a suggested area artwork can be placed within. Please refer to the specification sheet for the exact dimensions of the artwork required. Only create artwork around those areas indicated.

OUTSIDE HALF WALLS

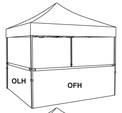

FRONT VIEW

OLH - Outside Left Half
OFH - Outside Back Half

BACK VIEW

OBH - Outside Back Half
ORH - Outside Right Half

*Viewing this marquee from the front, this wall is on the right hand side

LEFT HALF-WALL OUTSIDE PANEL

1150mm
3020mm

FRONT HALF-WALL OUTSIDE PANEL

1150mm
3020mm
OFH - Outside Front Half

RIGHT HALF-WALL OUTSIDE PANEL

1150mm
3020mm

BACK HALF-WALL OUTSIDE PANEL

1150mm
3020mm
OBH - Outside Back Half

1150mm
3020mm

Key
Edge of panel
Stitching line
Top of the half wall



Outside half wall
Note: Hatching and labelled area is a suggested area artwork can be placed within. For front side printing, the artwork should be up to the designated stitching line. For back side printing, the artwork should be up to the designated stitching line.
Only create artwork around those areas indicated.